Audience: Students Last reviewed: 22/09/2020



Student Download instructions for:

AutoDesk Fusion 360

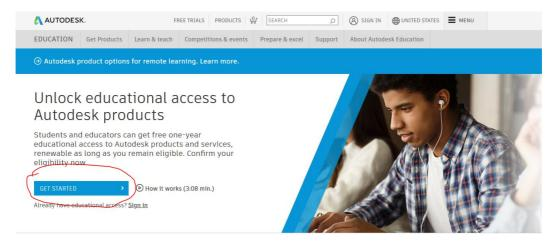
Notes

You only need to sign up for one AutoDesk account to access all their available apps

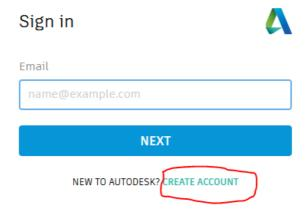
Instructions

If you haven't already signed up for an AutoDesk account start at step 1, otherwise just go to **Step 7** to get licences for the apps you need

- 1. Go to: https://www.autodesk.com/education/edu-software/overview?sorting=featured&page=1
- 2. Click Get Started

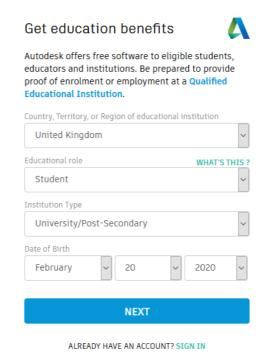


3. Select create Account

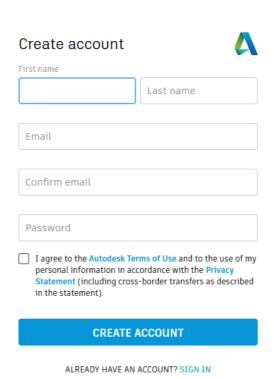


Audience: Students Last reviewed: 22/09/2020

4. Select region /educational role/ institution type/dob as shown below:



5. Enter your details, using an email address ending shu.ac.uk



Audience: Students Last reviewed: 22/09/2020

6. You will get a confirmation email, follow the instructions on it and you should be all set with an Autodesk account. (note: sometimes the verification systems can take a considerably long time)

7. Once verified go to https://www.autodesk.com/education/edu-software/ to get the licenses you require

